

# Single Cylinder Deadbolt FD7 Series



# **FEATURES & OPTIONS**

#### **Door Preparation**

Cross Bore: 2-1/8", Edge: 1"

#### **Latch Backset**

Adjustable UL deadbolt standard (other options available)

#### **Faceplate**

1" x 2-1/4" square corner standard (other options available)

#### **Bolt**

1" throw

#### **Door Thickness**

Fit 1-3/8" to 1-3/4" standard (extension kit available for 1-3/4" to 2-1/4" door)

#### Cylinder

6-pin SC "C" keyway solid brass cylinder standard

Also available in:

5-pin KW keyway

6-pin small format interchangeable core \$

#### Strike Plate

2-3/4" x 1-1/8" square corner strike standard with reinforced plate and 3" wooden screws (other options available)

#### Handing

Non-Handed

# **FINISHES**

(other finishes available upon request with lead-time)

- ☐ US3 605 Polished Brass
- ☐ US5 609 Antique Brass
- ☐ US10B 613 Oil Rubbed Bronze
- ☐ US15 619 Satin Nickel
- ☐ US26D 626 Satin Chrome \$
- ☐ US32D 630 Satin Stainless Steel \$
- □ US19 622 Matte Black \$

# **WARRANTY**

- ☐ Lifetime mechanical warranty
- ☐ Five years finish warranty





# **CODE COMPLIANCE**

- □ Meets ANSI/BHMA A156.36,Series 4000, Grade 2
- Meets ADA Requirements
- □ UL 3-Hour Fire Rated

# **SPECIFICATIONS**

Lockset: Grade 2 tubular deadbolt lock shall be by PAMEX model # FD7 Series.

Deadbolt shall be non-handed, reversible and made from solid brass. The bolt shall be made with hardened steel insert for saw resistant and have 1" projection.

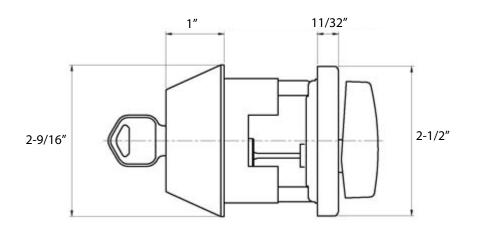
#### **FUNCTIONS**

**Single Cylinder – E0152 (FD71)**Bolt is operated by key from outside and Turn-piece inside.

**Double Cylinder – E0142 (FD72) \$** Bolt is operated by key on both sides.

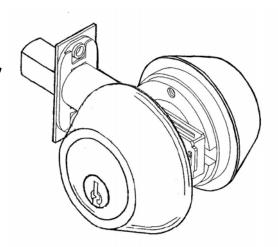
Classroom - E0172 (FD78) \$

Bolt is operated by key from outside. Inside turn piece will retract bolt only





# Double Cylinder Deadbolt FD7 Series



# **FEATURES & OPTIONS**

#### **Door Preparation**

Cross Bore: 2-1/8", Edge: 1"

#### **Latch Backset**

Adjustable UL deadbolt standard (other options available)

#### **Faceplate**

1" x 2-1/4" square corner standard (other options available)

#### **Bolt**

1" throw

#### **Door Thickness**

Fit 1-3/8" to 1-3/4" standard (extension kit available for 1-3/4" to 2-1/4" door)

#### Cylinder

6-pin SC "C" keyway solid brass cylinder standard

Also available in:

5-pin KW keyway

6-pin small format interchangeable core \$

#### Strike Plate

2-3/4" x 1-1/8" square corner strike standard with reinforced plate and 3" wooden screws (other options available)

#### Handing

Non-Handed

# **FINISHES**

(other finishes available upon request with lead-time)

- ☐ US3 605 Polished Brass
- ☐ US5 609 Antique Brass
- ☐ US10B 613 Oil Rubbed Bronze
- ☐ US15 619 Satin Nickel
- ☐ US26D 626 Satin Chrome \$
- ☐ US32D 630 Satin Stainless Steel \$
- □ US19 622 Matte Black \$

## **WARRANTY**

- □ Lifetime mechanical warranty
- ☐ Five years finish warranty





# **CODE COMPLIANCE**

- □ Meets ANSI/BHMA A156.36,Series 4000, Grade 2
- Meets ADA Requirements
- □ UL 3-Hour Fire Rated

## **SPECIFICATIONS**

**Lockset:** Grade 2 tubular deadbolt lock shall be by **PAMEX** model # **FD7 Series**. Deadbolt shall be non-handed, reversible and made from solid brass. The bolt shall be made with hardened steel insert for saw resistant and have 1" projection.

#### **FUNCTIONS**

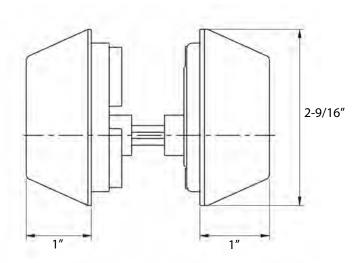
Single Cylinder – E0152 (FD71) **\$**Bolt is operated by key from outside and

olt is operated by key from outside and inside.

**Double Cylinder – E0142 (FD72) \$** Bolt is operated by key on both sides.

Classroom - E0172 (FD78) \$

Bolt is operated by key from outside. Inside turn piece will retract bolt only





# Classroom Deadbolt FD7 Series



# **FEATURES & OPTIONS**

#### **Door Preparation**

Cross Bore: 2-1/8", Edge: 1"

#### **Latch Backset**

Adjustable UL deadbolt standard (other options available)

#### **Faceplate**

1" x 2-1/4" square corner standard (other options available)

#### **Bolt**

1" throw

#### **Door Thickness**

Fit 1-3/8" to 1-3/4" standard (extension kit available for 1-3/4" to 2-1/4" door)

#### Cylinder

6-pin SC "C" keyway solid brass cylinder standard

Also available in:

5-pin KW keyway

6-pin small format interchangeable core \$

#### Strike Plate

2-3/4" x 1-1/8" square corner strike standard with reinforced plate and 3" wooden screws (other options available)

#### Handing

Non-Handed

# **FINISHES**

(other finishes available upon request with lead-time)

- ☐ US3 605 Polished Brass
- ☐ US5 609 Antique Brass
- ☐ US10B 613 Oil Rubbed Bronze
- ☐ US15 619 Satin Nickel
- □ US26D 626 Satin Chrome \$
- ☐ US32D 630 Satin Stainless Steel \$
- ☐ US19 622 Matte Black \$

## **WARRANTY**

- □ Lifetime mechanical warranty
- ☐ Five years finish warranty





# **CODE COMPLIANCE**

- □ Meets ANSI/BHMA A156.36,Series 4000, Grade 2
- Meets ADA Requirements
- □ UL 3-Hour Fire Rated

## **SPECIFICATIONS**

**Lockset:** Grade 2 tubular deadbolt lock shall be by **PAMEX** model # **FD7 Series**. Deadbolt shall be non-handed, reversible and made from solid brass. The bolt shall be made with hardened steel insert for saw resistant and have 1" projection.

#### **FUNCTIONS**

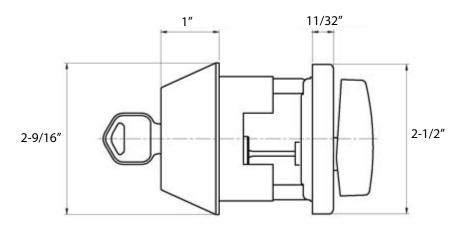
# Single Cylinder – E0152 (FD71) \$

Bolt is operated by key from outside and Turn-piece inside.

Double Cylinder – E0142 (FD72) \$
Bolt is operated by key on both sides.

Classroom - E0172 (FD78) \$

Bolt is operated by key from outside. Inside turn piece will retract bolt only





# Indicator Deadbolt FD7 Series



# **FEATURES & OPTIONS**

#### **Door Preparation**

Cross Bore: 2-1/8", Edge: 1"

#### **Latch Backset**

Adjustable deadbolt standard (other options available)

#### **Faceplate**

1-1/8" x 2-1/4" square corner standard (other options available)

#### **Bolt**

1" throw

#### **Door Thickness**

Fit 1-3/8" to 1-3/4" standard

#### **Strike Plate**

2-3/4" x 1-1/8" square corner strike standard with reinforced plate and 3" wooden screws (other options available)

#### Handing

Non-Handed

# **WARRANTY**

- □ Lifetime mechanical warranty
- ☐ Five years finish warranty

# **CODE COMPLIANCE**

- □ Meets ANSI/BHMA A156.5,Series 4000, Grade 2
- ☐ Meets ADA Requirements

# E ADA

# **SPECIFICATIONS**

Lockset: Grade 2 tubular deadbolt lock shall be by PAMEX model # FD7 Series.

Deadbolt shall be non-handed, reversible and made from solid brass. The bolt shall be made with hardened steel insert for saw resistant and have 1" projection.

## **FUNCTIONS**

#### Indicator

Bolt is indicated lock or unlock from outside. Bolt can be locked or unlocked by coin or screwdriver outside and by turn-piece inside.

# **FINISHES**

(other finishes available upon request with lead-time)

- ☐ US10B 613 Oil Rubbed Bronze
- ☐ US15 619 Satin Nickel
- ☐ US26D 626 Satin Chrome
- ☐ US32D 630 Satin Stainless Steel

