

Newport *FIYE5 Series*



FEATURES & OPTIONS

Door Prep.

Cross Bore: 2-1/8" Edge: 1-1/8"

Center to Center: 5-1/2"

Latch Backset

Entry: Adjustable UL deadlatch standard Passage: Adjustable UL plainlatch standard Deadbolt: Adjustable UL deadbolt standard (other options available)

Faceplate

1-1/8" x 2-1/4" square corner standard (other options available)

Bolt

Lever: 1/2" throw Deadbolt: 1" throw

Door Thickness

Fit 1-3/8" to 1-3/4" standard

Cylinder

6-pin SC "C" keyway solid brass cylinder standard

Also Available in:

5-pin SC keyway

5-pin KW keyway

6 or 7-pin Small Format I/C core, Best A2 keyway \$

FD8 Removable cylinder deadbolt

Strike Plate

Lever: 2-3/4" x 1-1/8" square corner T-strike Deadbolt: 2-3/4" x 1-1/8" square corner strike (other options available)

Handing

Specify for left or right hand door

FINISHES

(other finishes available upon request with lead-time)

- ☐ US10B 613 Oil Rubbed Bronze \$
- ☐ US15 619 Satin Nickel \$

WARRANTY

- Lifetime mechanical warranty
- · Five years finish warranty

E.



CODE COMPLIANCE

- Meets ANSI A156.12, Series 4000, Grade 2
- Meets ADA Requirements
- UL 3-Hour Fire Rated

<u>SPECIFICATIONS</u>

Interconnected Lockset: Lock or latchset shall be by PAMEX model # FIYE5 Series All locks shall be non-handed and provide with 3 hour UL listed latch bolt for both lever and deadbolt. Simultaneous retraction of lever and deadbolt by turning the inside lever.

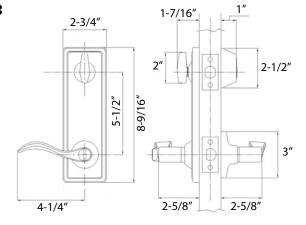
FUNCTIONS

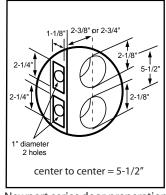
Single Locking – FIYE35 (F95-4) \$ Single deadbolt w/ Passage Lever

Deadbolt is operated by key outside and turnpiece inside. Latchbolt retracted by lever from either side. Inside lever retracts deadbolt and deadlatch simultaneously for panic exit.

Double Locking – FIYE05 (F97-4) Single Deadbolt w/ Entry Lever

Deadbolt is operated by key outside and turnpiece inside. Lever locked or unlock by key outside and turn-piece inside. Inside lever retreats deadbolt and deadlatch simultaneously for panic exit.






Newport series door preperation



Newport w/ Removable Cylinder Deadbolt FIYE5 Series



FEATURES & OPTIONS

Door Prep.

Cross Bore: 2-1/8" Edge: 1-1/8"

Center to Center: 5-1/2"

Latch Backset

Passage: Adjustable UL plainlatch standard Deadbolt: Adjustable UL deadbolt standard (other options available)

Faceplate

1-1/8" x 2-1/4" square corner standard (other options available)

Bolt

Lever: 1/2" throw Deadbolt: 1" throw

Door Thickness

Fit 1-3/8" to 1-3/4" standard

Cylinder

Removable Cylinder Deadbolt 5-pin KW keyway standard Available in:

5 or 6-pin SC keyway

Strike Plate

Lever: 2-3/4" x 1-1/8" square corner T-strike Deadbolt: 2-3/4" x 1-1/8" square corner strike (other options available)

Handing

Specify for left or right hand door

FINISHES

(other finishes available upon request with lead-time)

- □ US10B 613 Oil Rubbed Bronze
- ☐ US15 619 Satin Nickel

WARRANTY

- Lifetime mechanical warranty
- · Five years finish warranty

E.



CODE COMPLIANCE

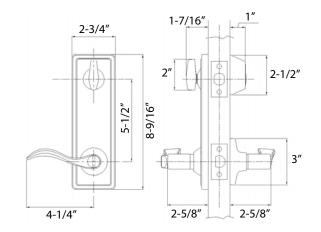
- Meets ANSI A156.12, Series 4000, Grade 2
- Meets ADA Requirements
- UL 3-Hour Fire Rated

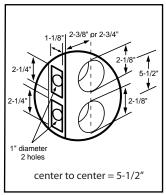
SPECIFICATIONS

Interconnected Lockset: Lock or latchset shall be by PAMEX model # FIYE5 Series All locks shall be non-handed and provide with 3 hour UL listed latch bolt for both lever and deadbolt. Simultaneous retraction of lever and deadbolt by turning the inside lever.

FUNCTIONS

Single Locking – FIYE35-D8 (F95-4)
Removable Cylinder deadbolt w/ Passage Lever
Deadbolt is operated by key outside and turn-piece inside.
Latchbolt retracted by lever from either side. Inside lever
retracts deadbolt and deadlatch simultaneously for panic
exit. Deadbolt cylinder is removable using control key
without disassemble the lockset.






Newport Series Door preperation



Newport w/ Small Format I/C Core FIYE5 Series



FEATURES & OPTIONS

Door Prep.

Cross Bore: 2-1/8" Edge: 1-1/8"

Center to Center: 5-1/2"

Latch Backset

Passage: Adjustable UL plainlatch standard Deadbolt: Adjustable UL deadbolt standard (other options available)

Faceplate

1-1/8" x 2-1/4" square corner standard (other options available)

Bolt

Lever: 1/2" throw Deadbolt: 1" throw

Door Thickness

Fit 1-3/8" to 1-3/4" standard

Cylinde

6 or 7-pin Small Format I/C core, **\$** Best A2 keyway

Strike Plate

Lever: 2-3/4" x 1-1/8" square corner T-strike Deadbolt: 2-3/4" x 1-1/8" square corner strike (other options available)

Handing

Specify for left or right hand door

FINISHES

(other finishes available upon request with lead-time)

- □ US10B 613 Oil Rubbed Bronze \$
- ☐ US15 619 Satin Nickel \$

WARRANTY

- Lifetime mechanical warranty
- · Five years finish warranty

E.



CODE COMPLIANCE

- Meets ANSI A156.12,
 Series 4000, Grade 2
- Meets ADA Requirements
- UL 3-Hour Fire Rated

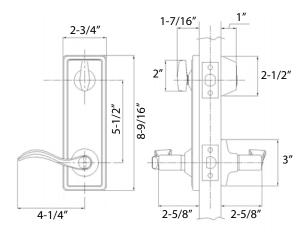
<u>SPECIFICATIONS</u>

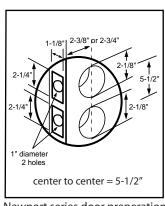
Interconnected Lockset: Lock or latchset shall be by PAMEX model # FIYE5 Series All locks shall be non-handed and provide with 3 hour UL listed latch bolt for both lever and deadbolt. Simultaneous retraction of lever and deadbolt by turning the inside lever.

FUNCTIONS

Single Locking – FIYE35A (F95-4) \$
Single deadbolt w/ Passage Lever

Deadbolt is operated by key outside and turnpiece inside. Latchbolt retracted by lever from either side. Inside lever retracts deadbolt and deadlatch simultaneously for panic exit.





Newport series door preperation