# Pamex

#### **HINGES & COMMERCIAL DOOR HARDWARE**

**Spring Hinge** 



Commercial

0

0

0

Commercial

Square Corner

Round Corner



2 Ball Bearing

Commercial Round Corner Round Corner





Commercial Square Corner

Residential

Round Corner



Commercial



Commercial

Square Corner

Residential

Round Corner







Constant Flush Bolt Constant Flush Bolt

(Metal Door)

(Wood Door)

Manual Flush Bolt (Metal Door) (Wood Door)



Manual Flush Bolt Dust Proof Strike

Auto Flush Bolt

(Wood Door)



Auto Flush Bolt

**Dust Proof Strike** 

(w/o Face Plate)

Armor Plate



BHMA





Minority Business Enterprise Certified Company



(Certificate #6483)



Surface Overhead Stop



Dome Stop - High Profile Dome Stop - Low Profile

Concealed Overhead Stop

Roller Bumper

Concave Wall Stop

Privacy Door Latch

Latch Protector

(for 3-3/4" Rose)

New

Latch Protector

(Universal)



Pull / Push Plate











Locks and Builders Hardware

#### **COMMERCIAL LOCKSETS**



Pendleton



Annapolis



FDP Deadbolt

## BHMA

Princeton

Cambridge

Sierra



Convex Wall Stop
















## GRADE 2 INTERCONNECTED LOCKSETS BHIMA & USE OF THE STREET OF THE STREET




Davidson

Dallas



Mirage (c-t-c: 5 ½")



Tacoma (c-t-c: 5 ½")



(c-t-c: 5 ½")



Concord



Westfield (c-t-c: 5 ½")



Fremont (c-t-c: 5 ½")



Hampton



Newport (c-t-c: 5 ½")

**DOOR CLOSERS** 









#### GC4400 Series

- Full feature cast-iron closers • Multi-size power adjustable • Full plastic cover included
- ANSI A156.4 Grade 1 Optional delayed action



#### GC5900 Series

- Full feature closers • Multi-size power adjustable
- Full plastic cover included
- ANSI A156.4 Grade 1 • Optional delayed action



#### GC6800 Series Slim Design closers

- Multi-size power adjustable • Full plastic cover included
- ANSI A156.4 Grade 1
- Optional delayed action



#### GC8700 Series

- Multi-size power adjustable • ANSI A156.4 Grade 1
- Universal installation • Optional barrier free function

#### GC800 Series • Dual valve adjustable closing and

- latching speed Standard sized closer
- ANSI A156.4 Grade 2 (Not BHMA

#### **EXIT DEVICES**



FD8 Deadbolt

FD7 Deadbolt



(Removable cylinder)



# E9000 / EF9000 Series



# E5000 / EF5000 Series

• ANSI A156.3 Grade 1

• ANSI A156.3 Grade 1

• 3 hour fire rated devices available

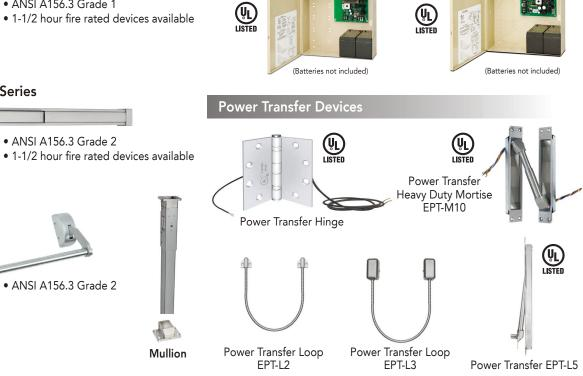


E8000 / EF8000 Series

#### **ELECTRIC HARDWARE**















Mullion

#### **HANDLESETS**



Tuscany







Alhambra



Granada



Victorian

Springfield, Catalina, Victorian, Lexington and Troy are packed w/Saturn knob for inside trim. Tuscany, Alahmbra and Granada are packed w/Baron knob for inside trim. Other optional inside trims are available.

Lexington

#### **LEVERSETS**

Tahoe

Onyx

Alto

**LA QUINTA** 

New









Milano

Calypso

Olympic

Classic

**VENTURA** 

**CARMEL** 









Naples

Denver

Newberry

Florence



Saturn

Chester

**DEADBOLTS** 

**KNOBSETS** 

Baron







Double Cylinder Deadbolt Single Cylinder Deadbolt

### **ELECTRONIC KEYPAD LOCKS**





**FKD Series** 

#### **SOLANO**

Troy



Springfield











CAMPRELL

**VINA** 





**EUREKA** 





Recessed Tissue Dispenser













#### **RECESSED FIXTURES, SHOWER RODS, FLANGES & GRAB BARS**



Zinc Exposed Screw Flange Set



Swing Up Grab Bar

(Peened Finish)

Stainless Steel Grab Bar

(Concealed Screws)



Deep Recessed

Soap Holder & Grab

Shallow Recessed


Soap Holder & Grab

Deep Recessed



Towel Shelf with Bar

**ACCESSORIES** 



Spacious Shower Rod













7" Single Route

Flush Bolt



3", 4" & 6"

Surface Bolt



Finger Pull



160° Viewer

4" Knocker

with Viewer

2-7/8" Cast Stop 3-1/8" Cast Stop

Hinge Pin Stop

Bi-Fold Knob

180° Viewer

5-1/2" Knocker

with Viewer



Heavy Duty Hinge

Pin Stop

Handrail Bracket



Pin Stop

HD Handrail

Bracket

6" Solid Brass

Knocker



Door Security

Hinge Pin Stop

Jumbo Handrail

Bracket

Adjustable Hinge Pin Stop

Pocket Door Lock



(Single Leaf)

Commercial

Door Saver II

House Number



6" Flush Bolt



Shelf & Rod

Support Bracket (Heavy Duty Fixed)







House Letter





Stainless Steel Grab Bar

(Peened Finish)

(Exposed Screws)